Poultry Science® Excellence in Science Publishing

March 2019

Volume 98, Number 3



ISSN 0032-5791

Official Journal of the Poultry Science Association Inc.

POULTRY SCIENCE[®]

MARCH 2019

CONTENTS

ANIMAL W	VELL-BEING	AND BE	HAVIOR
----------	------------	--------	--------

Volume 98

Effects of light-sources and photoperiod on hemato-physiological indices of broilers grown to heavy weights
H. A. Olanrewaju, S. D. Collier, J. L. Purswell, and S. L. Branton
Effects of a dietary synbiotic inclusion on bone health in broilers subjected to cyclic heat
stress episodes
F. F. Yan, A. A. Mohammed, G. R. Murugesan, and H. W. Cheng
Effect of light intensity adjusted for species-specific spectral sensitivity on blood physiological variables of male broiler chickens
H. A. Olanrewaju, J. L. Purswell, S. D. Collier, and S. L. Branton1090
GENETICS AND GENOMICS
Quantitative trait loci mapping for the shear force value in breast muscle of F_2 chickens
Takashi Ono, Tomomi Kouguchi, Akira Ishikawa, Atsushi J. Nagano,
Atsushi Takenouchi, Takeshi Igawa, and Masaoki Tsudzuki
Relevance of the intestinal health-related pathways to broiler residual feed intake revealed
by duodenal transcriptome profiling
Ranran Liu, Jie Liu, Guiping Zhao, Wei Li, Maiqing Zheng, Jie Wang, Qinghe Li,
Huanxian Cui, and Jie Wen
IMMUNOLOGY, HEALTH, AND DISEASE
Endoplasmic reticulum stress affected chondrocyte apoptosis in femoral head necrosis induced by glucocorticoid in broilers
Min Zhang, Suwan Li, Kaiyi Pang, and Zhenlei Zhou1111
Efficacy of CpG-ODN and Freund's immune adjuvants on antibody responses induced
by chicken infectious anemia virus VP1, VP2, and VP3 subunit proteins
Lichun Fang, Yue Zhen, Qi Su, Hongfei Zhu, Xiaoyu Guo, and Peng Zhao1121
Effect of 25-hydroxycholecalciferol supplementation on turkey performance and immune cell
parameters in a coccidial infection model
Revathi Shanmugasundaram, Antrison Morris, and Ramesh K. Selvaraj1127
Mechanism of fowl adenovirus serotype 4-induced heart damage and formation
of pericardial effusion
Yujuan Niu, Qinqin Sun, Xingpo Liu, and Sidang Liu
Zinc source influences the gene expression of zinc transporters in jejunum and cecal tonsils
during broiler challenge with Eimeria maxima and Clostridium perfringens
B. He, C. Bortoluzzi, W. D. King, D. Graugnard, K. A. Dawson, and T. J. Applegate 1146
Effect of stocking density and sex on growth performance, meat quality, and intestinal barrier
function in broiler chickens
D. Goo, J. H. Kim, H. S. Choi, G. H. Park, G. P. Han, and D. Y. Kil
Viera Karaffová, Katarína Bobíková, Martin Levkut, Viera Revajová,
Zuzana Ševčíková, and Mikuláš Levkut

Assessing the prevalence and economic significance of coccidiosis individually and in combination with concurrent infections in Pakistani commercial poultry farms Muhammad Rashid, Haroon Akbar, Amir Bakhsh, Muhammad Imran Rashid, Muhammad Adeel Hassan, Rahmat Ullah, Tahir Hussain, Sohail Manzoor, and Hong Yin
MANAGEMENT AND PRODUCTION
 Effect of pH-lowering litter amendment on animal-based welfare indicators and litter quality in a European commercial broiler husbandry K. Toppel, F. Kaufmann, H. Schön, M. Gauly, and R. Andersson
 METABOLISM AND NUTRITION Net energy prediction and energy efficiency of feed for broiler chickens Shu-Biao Wu, Robert A. Swick, Jean Noblet, Nicholas Rodgers, David Cadogan, and Mingan Choct
and V. S. Chowdhury
 Interactive effects of calcium and top-dressed 25-hydroxy vitamin D3 on egg production, egg shell quality, and bones attributes in aged Lohmann LSL-lite layers R. Akbari Moghaddam Kakhki, T. Heuthorst, A. Mills, M. Neijat, and E. Kiarie
to predict the metabolizable energy of feed ingredients for duck L. Zhang, F. Zhao, H. Zhang, G. Z. Bian, Y. M. Wang, X. Yang, and H. Li
and T. L. Noetzold
P. S. Agostini, R. R. Santos, D. R. Khan, D. Siebert, and P. van der Aar

 A mono-component microbial protease improves performance, net energy, and digestibility of amino acids and starch, and upregulates jejunal expression of genes responsible for peptide transport in broilers fed corn/wheat-based diets supplemented with xylanase and phytase A. J. Cowieson, M. Toghyani, S. K. Kheravii, SB. Wu, L. F. Romero, and M. Choct1321 Additivity of apparent and standardized ileal digestibility of amino acids in wheat, canola meal, and sorghum distillers dried grains with solubles in mixed diets fed to broiler chickens
S. O. Osho, O. O. Babatunde, and O. Adeola
R. Rodriguez-Sanchez, A. Tres, R. Sala, F. Guardiola, and A. C. Barroeta
Michał Gesek, Daria Murawska, Iwona Otrocka-Domagała, Korina Michalska, and Magdalena Zawacka
A. L. B. Moreira Filho, P. R. Ferket, R. D. Malheiros, C. J. B. Oliveira, P. C. Aristimunha, D. E. Wilsmann, and P. E. N. Givisiez
and vegetable proteins used in the production of dog and cat diets R. A. Donadelli, C. G. Aldrich, C. K. Jones, and R. S. Beyer
of selected minerals, redox, and immune status of turkeys Jan Jankowski, Katarzyna Ognik, Anna Stępniowska, Zenon Zduńczyk, and Krzysztof Kozłowski
Greylag goose K. Ricaud, M. Even, F. Lavigne, S. Davail, and J. Arroyo
mucosal barrier in broiler chickens S. J. Luan, Y. B. Sun, Y. Wang, R. N. Sa, and H. F. Zhang
free-range laying hens increased the digestibility of nutrients and non-starch polysaccharides Zafar Iqbal, Florian Metzger, Mini Singh, Natalie Morgan, Robert A. Swick, Rider A. Perez-Maldonado, Shawkat A. M'Sadeq, Jürgen Zentek, and Isabelle Ruhnke
Does lipidomic serum analysis support the assessment of digestive efficiency in chickens? Stéphane Beauclercq, Antoine Lefévre, Lydie Nadal-Desbarats, Karine Germain, Christophe Praud, Patrick Emond, Elisabeth Le Bihan-Duval,
and Sandrine Mignon-Grasteau
Mohammad Amir Karimi Torshizi, and Woo Kyun Kim 1432 The effect of some natural alternative to antibiotics on growth and changes in intestinal histology in 1432 Broiler exposed to Salmonella challenge Alaeldein M. Abudabos, Elsayed O. S. Hussein, Mutahar H. Ali, and Muath Q. Al-Ghadi 1441

MICROBIOLOGY AND FOOD SAFETY

 $\label{eq:conventional} \mbox{Prevalence and antimicrobial resistance of $Campylobacter$ from antibiotic-free broilers during organic and conventional processing}$

Matthew A. Bailey, Rhonda M. Taylor, Jagpinder S. Brar, Sydney C. Corkran, Carmen Velásquez, Estefania Novoa Rama, Haley F. Oliver, and Manpreet Singh......1447

Mechanical removal (epidermal scarification) of pododermatitis injuries reduces the presence
of both inflammatory tissue and its associated microbiota in broiler feet
T. V. Giron, B. S. Vieira, A. M. Viott, M. S. S. Pozza, L. D. Castilha, I. N. Reis, and R. V. Nunes
Pectin or chitosan coating fortified with eugenol reduces <i>Campylobacter jejuni</i> on chicken wingettes
and modulates expression of critical survival genes
B. R. Wagle, A. Upadhyay, S. Shrestha, K. Arsi, I. Upadhyaya,
A. M. Donoghue, and D. J. Donoghue1461
Comparative genetic characterization of third-generation cephalosporin-resistant Escherichia
coli isolated from a layer operation system in Korea
Kwang Won Seo, Jong Bo Shim, and Young Ju Lee
Detection of plasmid-mediated quinolone resistance genes in β -lactamase-producing <i>Escherichia</i> coli isolates from layer hens
K. W. Seo and Y. J. Lee
Virulence of <i>Salmonella enterica</i> serovar Pullorum isolates compared using cell-based
and chicken embryo infection models
Qiuchun Li, Yang Li, Jie Xia, Xin Wang, Kequan Yin, Yachen Hu, Chao Yin,
Zijian Liu, and Xinan Jiao
MOLECULAR AND CELLULAR BIOLOGY
Establishment of xMAP for the simultaneous detection of antibodies to Newcastle disease virus
and avian influenza virus
Huanan Wang, Feng Cong, Jianchi Guan, Li Xiao, Yujun Zhu, Yuexiao Lian,
Ren Huang, Meili Chen, and Pengju Guo1494
Loop-mediated isothermal amplification: rapid molecular detection of virulence genes associated with avian pathogenic <i>Escherichia coli</i> in poultry
Polona Kogovšek, Jerneja Ambrožič-Avguštin, Alenka Dovč, Tanja Dreo,
Hristo Hristov, Uroš Krapež, Maja Ravnikar, Brigita Slavec, Marjetka Lotrič, Jana Žel,
and Olga Zorman Rojs
PHYSIOLOGY AND REPRODUCTION
Changes to mineral levels in the yolk of meat chicken embryos during incubation
R. L. Hopcroft, A. J. Cowieson, W. I. Muir, and P. J. Groves1511
Dietary amino acids under hypoxic conditions exacerbates muscle myopathies including wooden
breast and white stripping
M. L. Livingston, P. R. Ferket, J. Brake, and K. A. Livingston
Main signaling pathways involved in the control of fowl sperm motility Thi Mong Diep Nguyen
The wong Diep reguyen1526
PROCESSING AND PRODUCTS
Inhibition of <i>Listeria monocytogenes</i> in deli-style Turkey using hop acids, organic acids, and their
combinations
T. Sansawat, H. C. Lee, P. Singh, S. D. Ha, and I. Kang
Large-scale purification of ovalbumin using polyethylene glycol precipitation
and isoelectric precipitation
Fang Geng, Yunxiao Xie, Jinqiu Wang, Shugang Li, Yongguo Jin, and Meihu Ma1545
How can heat stress affect chicken meat quality? – a review
Gholamreza Zaboli, Xi Huang, Xi Feng, and Dong U. Ahn1551
Corrigendum

Corrigendum to "Comparing two techniques for viscosity measurements in poultry feedstuffs: does it render similar conclusions?" Alireza Khadem, Marta Lourenço, Evelyne Delezie, Luc Maertens, Anne Goderis,

Alireza Khadem, Marta Lourenço, H	Evelyne Delezie, Luc Maertens, Anne Goderis,
Ronny Mombaerts, and Geert P. J.	Janssens1557

Effects of a dietary synbiotic inclusion on bone health in broilers subjected to cyclic heat stress episodes

F. F. Yan,^{*} A. A. Mohammed,[†] G. R. Murugesan,[‡] and H. W. Cheng^{\S ,1}

*Animal Welfare Institute, College of Animal Science & Technology, Zhejiang A&F University, 311300 Hangzhou, China; [†]Department of Animal Hygiene, Faculty of Veterinary Medicine, Assiut University, Assiut 71526, Egypt; [‡]BIOMIN America Inc., San Antonio, TX 78213, USA; and [§]USDA-ARS, Livestock Behavior Research Unit, West Lafayette, IN 47907, USA

ABSTRACT The objective of this study was to determine the effects of a dietary synbiotic inclusion on broiler bone health under daily cyclic heat stress. A total of 360 Ross 708 broilers were randomly assigned to 1 of 3 dietary treatments (8 replicates per treatment): a regular diet (control) and the regular diet mixed with a commercial symbiotic product at 0.5 (0.5X)or 1.0 (1.0X) g/kg. The synbiotic contains a prebiotic (fructooligosaccharides) and a probiotic mixture of 4 microbial strains (Enterococcus faecium, Pediococcus acidilactici, Bifidobacterium animalis, and Lactobacillus reuteri). Room temperature was gradually decreased from 34° C on d 1 by 0.5° C/d for the first 14 d; then a cyclic heat stress episode $(32^{\circ}C/9 h/d)$ was applied from d 15 to 42. Gait score assessment and the latency-to-lie test were conducted when broilers were 40 and 41 d of age, respectively. The tibia, femur, and humerus were collected for measuring bone parameters at 42 d of age. The data indicated that bone mineral density, bone mineral content, and bone area were higher and the level of gait score was lower in the 1.0X group (P = 0.05) but not in the 0.5X group (P > 0.05) compared to controls. The proportions of broilers showing signs of lameness were ranked 1.0X group (25%) < 0.5X group (45%) < control (54%). Compared to controls, broilers of 0.5X group stood longer (P = 0.03) during the latency-to-lie test. In conclusion, under the present conditions the synbiotic profoundly improves multiple indices of leg health of broilers subjected to the cyclic heat episodes, resulting in an improvement in walking ability.

Key words: broiler, synbiotic, lameness, bone health, heat stress

2019 Poultry Science 98:1083–1089 http://dx.doi.org/10.3382/ps/pey508

INTRODUCTION

Leg disorder, such as lameness, is a serious welfare problem facing the poultry meat industry as lameness causes pain and impairs mobility (Bokkers and Koene, 2003; Reiter and Bessei, 2009). Lameness is also an economic issue that leads to huge productive loss annually due to poor growth, and high culling and mortality rates from starvation, dehydration, and carcass downgrading (Rath et al., 2000). Although multiple factors influence the incidence of leg disorders such as strain, age, sex, nutrition, housing, environment, and management (Kestin et al., 1999; Sorensen et al., 2000; Toghyani et al., 2011; Schwean-Lardner et al., 2013), fast growth is a key factor affecting musculoskeletal health in commercial broiler flocks (Talaty et al., 2009; Toscano et al., 2013). Fast-growing broilers, for example, have both lower tibia mineral density and percentage of bone ash than slow-growing broilers (Shim et al., 2012), causing high bone porosity (Williams et al., 2004). Broilers with a poor gait score spend more time lying (86%) than non-lame (76%) ones (Weeks et al., 2000). The lack of activity further exacerbates lameness as that, similar in humans (Kjaer et al., 2015), mechanical loading is essential for maintaining normal bone formation as well as bone remodeling in chickens (Hester et al., 2013). For example, broilers kept in cages have lower leg bone mineralization resulted from hypoactivity compared to those reared in large enclosure barns where the chickens walk freely (Aguado et al., 2015).

Heat stress reduces BW gain of broilers as it reduces feed intake and nutrient resorption by impairing intestinal function (Belay and Teeter, 1993). Heat stress also causes bone loss in broilers (Hosseini-Vashan et al., 2016), laying hens (Koelkebeck et al., 1993),

Published by Oxford University Press on behalf of Poultry Science Association 2018. This work is written by (a) US Government employee(s) and is in the public domain in the US.

Received July 20, 2018.

Accepted November 10, 2018.

¹Corresponding author: Heng-Wei.Cheng@ars.usda.gov

The study was financially supported by the grant award of the NIFA-AFRI, USDA (2017-67015-26567). Mention of trade names or commercial products in this article is solely for the purpose of providing specific information and does not imply recommendation or endorsement of the USDA. The USDA is an equal opportunity provider and employer.

and turkeys (Jankowski et al., 2015), resulting from reduced calcium consumption and absorption. Although lameness is not triggered by repeated heat stress episodes $(33^{\circ}C, 3 \text{ d/wk from 4 to 6 wk of age})$, the subclinical incidence of tibial head necrosis is substantially greater in heat-stressed broilers at both 28 and 35 d of age (Wideman and Pevzner, 2012). As one of the reasons causing bone damage, elevated temperature stimulates the activity of the hypothalamic-pituitaryadrenal axis, increasing the levels of circulating corticosterone (Xu et al., 2018). Excess glucocorticoids negatively affect bone mass through inhibiting osteoblastogenesis, increasing osteoblast (bone formation cells) and osteocyte apoptosis, and promoting osteoclast (bone resorption cells) survival (Jia et al., 2006; Rauch et al., 2010; Henneicke et al., 2014). In addition, high body temperature increases reactive oxygen substances in mitochondria leading to oxidative stress (Huang et al., 2015), contributing to skeletal damage.

Numerous recent studies have revealed that the gut microbiota shape the development of the central nervous system including the hypothalamic-pituitaryadrenal axis and related functions (de Weerth, 2017). These findings provide a basis for therapeutic approaches to use prebiotics and probiotics to treat neuronal disorders, mental illness, and stress-caused damage through reducing cortisol level, inflammation, and oxidative damage (Felice and O'Mahony, 2017; Misra and Mohanty, 2017). Probiotic and prebiotic have also been reported to regulate bone health in humans and a variety of animals (Scholz-Ahrens et al., 2007; McCabe et al., 2015). Similarly, synbiotics, as a combination of probiotics and prebiotics, are able to improve femoral health in laying hens (Yan et al., 2018). However, the synbiotic function in broiler bone health, especially under high ambient temperature conditions, has not been examined. The objective of this study was to determine the effects of synbiotic on bone health in broilers subjected to cyclic heat stress episodes. We hypothesized that a dietary synbiotic would improve bone health and reduce lameness in broilers exposed to heat stress.

MATERIALS AND METHODS

Birds, Management, and Diets

A total of 360 1-d-old Ross 708 broiler chicks were obtained from a commercial hatchery (Miller Poultry, Orland, IN). Birds were weighed in groups of 15 chicks and placed into 1 of 24 floor pens (110×110 cm each), ensuring each pen had a similar average BW, within the same room at the Poultry Research Farm of Purdue University. The pens were randomly assigned to 1 of 3 dietary treatments of 8 replicates each for 42 d: a regular diet (Table 1) and the regular diet mixed with a multispecies synbiotic (PoultryStar® me, BIOMIN America, Inc., Overland Park, KS) at 0.5 g/kg (0.5X) or 1.0 g/kg of feed (1.0X). The composition of the synbiotic includes 4 probiotic strains (*Enterococcus faecium*,

Table 1. The diet ration formulation.

	Starter	Grower	Finisher
Ingredient, %			
Corn	52	52.3	62.8
Soybean meal, 48 % crude protein	40	39.1	29.7
Soybean oil	3.59	4.97	4.11
Sodium chloride	0.51	0.46	0.43
DL Methionine	0.3	0.24	0.23
L-Lysine HCL	0.13	_	0.07
Threonine	0.06	_	_
Limestone	1.29	1.15	1.12
Monocalcium phosphate	1.75	1.48	1.17
Vitamin/mineral premix ¹	0.35	0.35	0.35
Calculated analyses			
Crude protein %	23.4	22.8	19.2
ME kcal/kg	3050	3151	3200
Ca %	0.95	0.85	0.75
Available P %	0.5	0.44	0.36
Methionine %	0.66	0.59	0.53
Methionine $+$ cystine $\%$	1.04	0.97	0.86
Lysine %	1.42	1.29	1.09
Threonine %	0.97	0.89	0.74
Na %	0.22	0.20	0.19

¹Provided per kilogram of diet: vitamin A, 13,233 IU; vitamin D3, 6,636 IU; vitamin E, 44.1 IU; vitamin K, 4.5 mg; thiamine, 2.21 mg; riboflavin, 6.6 mg; pantothenic acid, 24.3 mg; niacin, 88.2 mg; pyridoxine, 3.31 mg; folic acid, 1.10 mg; biotin, 0.33 mg; vitamin B12, 24.8 μ g; choline, 669.8 mg; iron from ferrous sulfate, 50.1 mg; copper from copper sulfate, 7.7 mg; manganese from manganese oxide, 125.1 mg; zinc from zinc oxide, 125.1 mg; iodine from ethylene diamine dihydroiodide, 2.10 mg; selenium from sodium selenite, 0.30 mg.

Pediococcus acidilactici, Bifidobacterium animalis, and Lactobacillus reuteri) and a prebiotic (fructooligosaccharides). The starter, grower, and finisher diets (Aviagen, 2014) were fed from d 1 to 14, 15 to 28, and 29 to 42, respectively. Room temperature was gradually decreased from 34° C on d 1 by 0.5° C/d for the first 14 d, and then a daily cyclic heat stress episode (32° C/9 h/d from 0800 to 1700 h) was applied from d 15 to 42. The lighting program was 24 L:0 D at d 1, 23L:1D at 30 lux at d 2 and 3, then 20L:4D at 10 lux until d 42. Feed and water were provided ad libitum throughout the trial. The experimental protocol was approved by the Purdue Animal Use and Care Committee (Number: 1111000262).

Data Collection

At 40 d of age, 7 broilers per pen were randomly taken and individually evaluated for walking ability using a 3-point gait score system (0 = normal gait, 1 = gait with obvious impairment, and 2 = gait with severe impairment) as previously described (Webster et al., 2008). Briefly, each tested bird was allowed to walk a distance of 1 m in the floor pen where they were housed. The test was performed by one observer constantly. For statistical analysis, a mean gait score of each pen was calculated as the cumulated total scores divided by the bird number. The proportion of broilers per pen within a gait score (0, 1, or 2) was also calculated and expressed as a percentage.

At 41 d of age, 2 untested broilers per pen were randomly taken for the latency-to-lie test by using the

3.200

3,100

3,000

2,900

2,800

procedure descripted previously (Berg and Sanotra, 2003). Briefly, each tested bird was placed into a water tub filled with 3 cm deep of water at 28°C. The time which took the bird to sit down and touch the water was recorded. The test was stopped if a broiler still stood after 600 s and the observation of 600 s was recorded.

At 42 d of age, 2 broilers per pen (not used for gait score and latency-to-lie tests) were randomly taken, weighted, and sedated by using sodium pentobarbital (30 mg/kg of BW) injected intravenously via the brachial vein. Following cervical dislocation, the left wing, thigh, and drum were collected from each broiler, then frozen $(-20^{\circ}C)$ until analysis.

Dual-energy X-ray Absorptiometry

The collected bone samples were thaved and scanned using a dual-energy X-ray absorptiometry equipment (Norland Medical Systems, Inc., Fort Atkinson, WI) with muscle, skin, and feathers intact to quantify areal bone mineral density (BMD), bone mineral content (BMC), and bone area of the whole humerus, femur, and tibia with fibula following the procedure previously reported (Hester et al., 2013).

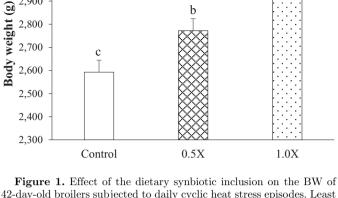
Statistical Analysis

The experimental design was conducted in a randomized block design. Pen was considered as the experimental unit (n = 8). The data were analyzed by using a 1-way ANOVA of the mixed model procedure of SAS 9.4 software (SAS Institute, Inc., Cary, NC). The fixed factor was the synbiotic treatment. The proportion of broilers within a gait score (0, 1, or 2) was analyzed by a nested design as treatment nested in gait score. The BW was used as a covariate for the measures of bone mineralization and bone area when necessary (Steel et al., 1997). Transformation of data was performed for normality when variances were not homogeneous (Steel et al., 1997). Statistical trends were similar for both transformed and untransformed data; therefore, the untransformed least square means and SEM were presented. The Tukev–Kramer test was used to analyze the differences among the means. Statistical significance was set at P < 0.05.

RESULTS

Compared to controls, synbiotic fed broilers had a heavier BW, showing an increase with the dosage, i.e., 1.0X group > 0.5X group > controls (P = 0.01, Figure 1).

Gait score of the broilers was decreased with increased dosage in the order of controls > 0.5X group > 1.0X group (Figure 2); however, the significant difference was found between 1.0X group and control group only (P = 0.05). In the current study, most of the broilers were categorized with a score of 0 (normal gait)



h

42-day-old broilers subjected to daily cyclic heat stress episodes. Least square means lacking a common superscript differ (P < 0.05). The synbiotic dosage was 0 (control), 0.5 (0.5X), or 1.0 (1.0X) g/kg of feed. N = 8 replicates with the averaged data from 2 broilers each.

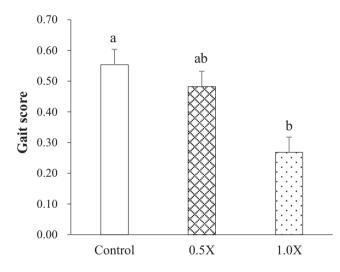


Figure 2. Effect of the dietary synbiotic inclusion on gait score in 40-day-old broilers subjected to daily cyclic heat stress episodes. Least square means lacking a common superscript differ (P < 0.05). The synbiotic dosage was 0 (control), 0.5 (0.5X), or 1.0 (1.0X) g/kg of feed. N = 8 replicates with the averaged data from 7 broilers each.

or 1 (obvious lameness), and only a small proportion (<2%) identified with a score of 2 (severe lameness) (Figure 3). There was a dosage effect of the synbiotic on the percentage of broiler in each gait score category. The proportion of broilers with a normal gait (score of 0) was increased with the synbiotic dosage: 46% (control) < 55% (0.5X group) < 75% (1.0X group) (P = 0.03, Figure 3), whereas the broilers with lameness (score 1) were decreased: 52% (controls) > 41% (0.5X group) > 23% (1.0X group) (P = 0.02, Figure 3). No differences were detected in broilers with obvious lameness (gait sore 2) among treatments (P = 0.77). Compared to the control group, the standing time during the latency to lie test was significantly increased in the 0.5 X group (P = 0.03; Figure 4), and the 1.0 X group showed a tendency to increase (P = 0.08).

10

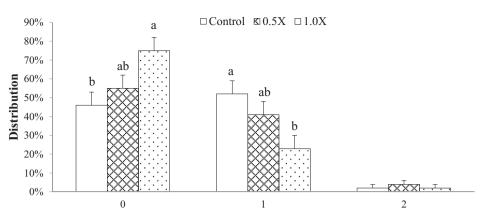


Figure 3. The percentage of broilers within each gait score category by dietary treatments. Least square means lacking a common superscript differ (P < 0.05). The synbiotic dosage was 0 (control), 0.5 (0.5X), or 1.0 (1.0X) g/kg of feed. N = 8 replicates with the percentage data from 7 broilers per pen.

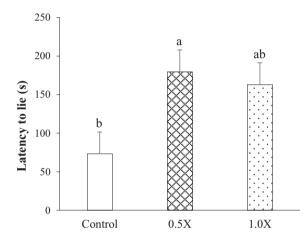


Figure 4. Effect of the dietary synbiotic inclusion on the latencyto-lie test of 41-day-old broilers subjected to daily cyclic heat stress episodes. Least square means lacking a common superscript differ (P < 0.05). The synbiotic dosage was 0 (control), 0.5 (0.5X), or 1.0 (1.0X) g/kg of feed. N = 8 replicates with the averaged data from 2 broilers of each.

Compared to control group, the mineralization (BMD and BMC) and area of both tibia and femur were increased in 1.0X group only (P < 0.05 and 0.01; Table 2). 1.0X broilers also had a higher BMD (P = 0.05) and BMC (P = 0.003) of humerus with a tendency of higher area (P = 0.09). When BW was taken into account, the significance of tibia and femur was vanished, but not the humerus.

DISCUSSION

The thermal condition used in the current study, daily cyclic heat episode $(32^{\circ}C/9 \text{ h/d})$, as an environmental stressor, causing heat stress has been evidenced in previous studies (Huang et al., 2015; Mahmoud et al., 2015; Lu et al., 2017). In one of our parallel studies, Mohammed et al. (2018) reported that stressed broilers had higher panting and wing spreading, and these heat stress-associated behaviors were reduced by the synbiotic supplementation. In the current study,

Table 2. Effect of the dietary synbiotic inclusion on bone mineralization and area of 42-day-old broilers subjected to daily cyclic heat stress episodes.

	-	Freatment	1			
Item	Control	0.5X	1.0X	SEM	P	Adjusted P^2
Tibia						
BMD (g/cm^2)	0.209^{b}	$0.216^{\mathrm{a,b}}$	$0.226^{\rm a}$	0.004	0.03	0.97
BMC (g)	2.82^{b}	$3.02^{\mathrm{a,b}}$	3.30^{a}	0.09	0.002	0.76
Area (cm^2)	13.46^{b}	$13.98^{\mathrm{a,b}}$	14.62^{a}	0.25	0.008	0.59
Femur						
$BMD (g/cm^2)$	0.180^{b}	0.185^{b}	0.199^{a}	0.004	0.006	0.81
BMC (g)	1.80^{b}	1.92^{b}	2.21^{a}	0.08	0.002	0.81
Area (cm^2)	9.99^{b}	$10.39^{\mathrm{a,b}}$	11.08^{a}	0.25	0.01	0.82
Humerus						
$BMD (g/cm^2)$	0.215^{b}	$0.214^{\rm b}$	0.234^{a}	0.006	0.05	0.05
BMC (g)	1.60^{b}	1.62^{b}	1.87^{a}	0.05	0.0003	0.0003
Area (cm^2)	7.47	7.62	8.00	0.17	0.09	0.09

^{a,b}Least square means within a row lacking a common superscript differ (P < 0.05).

N = 8 replicates with the averaged data from 2 broilers each.

 $^1\mathrm{The}$ synbiotic dosage was 0 (control), 0.5 (0.5X), or 1.0 (1.0X) g/kg of feed.

²BW was used as a covariate when significant.

BMD: bone mineral density; BMC: bone mineral content.

the BW of the synbiotic fed broilers was remarkably improved as compared to controls followed heat stress regardless of synbiotic dosage. Similar results of BW change have been reported in one of our parallel studies previously (Mohammed et al., 2018). In that study, the average BW was 2412.50 g (control group), 2515.86 g (0.5X group), and 2615 (1.0X group). Similarly, improved performance has been reported in broilers fed a diet with prebiotic (Sohail et al., 2012) or with probiotics such as *Lactobacillus* strains under heat stress (Faseleh Jahromi et al., 2016; Shokryazdan et al., 2017). However, whether the prebiotic or probiotic of the synbiotic alone has the similar functions will be tested in the future studies.

The cyclic heat stress, as previously reported, imposed with the intent to aggravate leg health; all measured parameters of skeletal health in the current study, including bone mineralization (BMD and BMC) of leg and wing bones, gait score, and latency to lie, showed benefits in broilers fed the diet with the synbiotic. Both gait score and the latency to lie have been used for examining leg strength in broilers (Rault et al., 2017; Sun et al., 2018). In the current study, the broilers fed the synbiotic had a better gait score (1.0X group) and latency-to-lie test result (0.5X group and a tendency for 1.0X group) under heat stress. The results were in line with the changes of mineralization in both femur and tibia of 1.0X hens. It is interesting to find out that the synbiotic-induced improvement of leg strength occurred without detrimentally affecting growth. These results are contrary to the previous findings that gait score is positively correlated with BW, the heavier broilers having the poorer walking ability (Sorensen et al., 2000; Brickett et al., 2007). Broilers of the 1.0X group, compared to the controls, had a heavier BW with a better gait score. These differences could be related to improved resorption of intestinal nutrients and minerals as that feed intake was increased in the synbiotic fed broilers, especially in the 1.0X group (Mohammed et al., 2018). Similarly, dietary supplement with prebiotics, probiotics, or synbiotics in humans has significant effects on bone mineral metabolism (Skrypnik and Suliburska, 2018) and treatment of various disorders including rheumatoid arthritis (Khanna et al., 2017). The current results indicate that the walking ability of broilers under heat stress can be improved by feeding the synbiotic.

Between the 2 dosages of the synbiotic used in the current study, the higher dose (1.0X) fed broilers had better results as compared to the lower dosage (0.5X)fed broilers except for the latency-to-lie test. The reaction of the 0.5X group was intermediate and in many instances the changes did not differ from the controls. The synbiotic dosage effects may be related to the changes of the diversity of the intestinal microbiota (or microbiome) in the treated broilers. One of our parallel studies had reported that there was an effect of synbiotic dosage on beneficial bacterial counts (log 10 cfu/g) in the cecum of heat stressed broilers at 42 d of age, such as *Lactobacilli* spp., 6.05 (control) < 6.45 (0.5X) < 6.99(1.0X) and *Bifidobacterium* spp., 5.44 (control) < 5.86(0.5X) < 6.14 (1.0X) (Mohammed et al., 2017). However, the significant difference (P < 0.05) was found between the control and 1.0X groups only. Both Lactobacilli spp. and Bifidobacterium spp. have been used as probiotics for improving health status and welfare in various animal species including poultry under both thermoneutral and heat stress conditions (Song et al., 2014; Faseleh Jahromi et al., 2016; Shokryazdan et al., 2017).

Several studies indicate that consuming synbiotics lead to improved skeletal health in poultry. Wideman et al. (2012) reported that broilers reared on wire floor to induce the bone disease showed a reduction in lameness by feeding the same synbiotic (at 0.55 g/kg of feed, beginning at 1 d of age). Similarly, broilers raised on wire floor experienced a delayed onset as well as a lower incidence of bacterial chondronecrosis with osteomyelitis after fed a commercial synbiotic product including mannan oligosaccharide beta-glucan yeast cell wall and *Bacillus subtilis* (Wideman et al., 2015). Additionally, feeding a single species probiotic, E. faecium (0.55 g/kg of feed), beginning at 1 d of age, to broilers reared on wire resulted in a low incidence of femoral head transitional degeneration and tibial head necrosis (Wideman et al., 2012). Other studies in poultry have also shown that probiotic supplementation improves bone mass in laying hens (Abdelgader et al., 2013) and broilers (Sadeghi, 2014). Collectively, the current study provides further evidence that the synbiotic, PoultryStar, may improve skeletal health in broilers under heat stress.

The mechanisms of the synbiotic effects on skeletal health were not examined in this study. In the current study, however, the improved mineralization of leg bones, namely tibia and femur, may be induced by larger body size, as the significance was eliminated when BW was used as a covariate. But, BW was not a significant contributor for the increased bone mass of the humerus. Talaty et al. (2009) also reported that BW was not a covariate for bone width in broilers. Similar to the mechanisms found in humans (Skrvpnik and Suliburska, 2018) and rodents (Scholz-Ahrens et al., 2016), the synbiotic-associated bone mass accrual may be related to the improvement of intestinal nutrients and minerals resorption. Previous studies have evidenced that synbiotics improve intestinal integrity, resulting in increasing absorption and bioavailability of minerals such as calcium and phosphorus for bone mineralization (Asemi et al., 2017). Compared with the functions under thermoneutral conditions, synbiotics in broilers under high ambient temperatures may be even more effective in enhancing intestinal mineral and nutrient absorption. It has been reported that under heat stress the inclusion of probiotics, prebiotics, or their combination improved gut health in both broilers (Sohail et al., 2012; Song et al., 2014) and laying hens (Deng et al., 2012). Chronic heat stress in broilers causes intestinal injury, such as reduced villus height (Sohail et al., 2012) and the reactive oxygen species-associated oxidative damage (Huang et al., 2015), by which heat stress hampers intestinal absorption of nutrients and minerals, such as Ca.

Taken together, the current study demonstrated that the synbiotic dietary inclusion increased BW, bone mineralization, and improved walking ability in broilers exposed to a daily cyclic heat episode. The results suggest that dietary supplementation of the multispecies synbiotic may be an alternative management strategy for effectively improving broiler health and welfare as well as production performance during hot weather, especially in the tropical and subtropical regions. ACKNOWLEDGMENTS

We thank the scientists and staff of the USDA-ARS Livestock Behavior Research (West Lafayette, IN) and the graduate students at Purdue University who contributed throughout the development and sample collection of the study.

REFERENCES

- Abdelqader, A., R. Irshaid, and A. R. Al-Fataftah. 2013. Effects of dietary probiotic inclusion on performance, eggshell quality, cecal microflora composition, and tibia traits of laying hens in the late phase of production. Trop. Anim. Health Prod. 45:1017–1024.
- Aguado, E., F. Pascaretti-Grizon, E. Goyenvalle, M. Audran, and D. Chappard. 2015. Bone mass and bone quality are altered by hypoactivity in the chicken. PLoS ONE 10:e0116763.
- Asemi, Z., M. H. Aarabi, M. Hajijafari, S. A. Alizadeh, R. Razzaghi, M. Mazoochi, and A. Esmaillzadeh. 2017. Effects of synbiotic food consumption on serum minerals, liver enzymes, and blood pressure in patients with type 2 diabetes: a double-blind randomized cross-over controlled clinical trial. Int. J. Prev. Med. 8:43.
- Aviagen 2014. Ross 708 broiler nutrition specifications. Accessed July 2018. http://en.aviagen.com/assets/Tech_Center/Ross_ Broiler/Ross708BroilerNutritionSpecs2014-EN.pdf
- Belay, T., and R. G. Teeter. 1993. Broiler water balance and thermobalance during thermoneutral and high ambient temperature exposure. Poult. Sci. 72:116–124.
- Berg, C., and G. Sanotra. 2003. Can a modified latency-to-lie test be used to validate gait-scoring results in commercial broiler flocks? Anim. Welfare 12:655–659.
- Bokkers, E. A. M., and P. Koene. 2003. Behaviour of fast- and slow growing broilers to 12 weeks of age and the physical consequences. Appl. Anim. Behav. Sci. 81:59–72.
- Brickett, K. E., J. P. Dahiya, H. L. Classen, C. B. Annett, and S. Gomis. 2007. The impact of nutrient density, feed form, and photoperiod on the walking ability and skeletal quality of broiler chickens. Poult. Sci. 86:2117–2125.
- de Weerth, C. 2017. Do bacteria shape our development? Crosstalk between intestinal microbiota and HPA axis. Neurosci. Biobehav. Rev. 83:458–471.
- Deng, W., X. F. Dong, J. M. Tong, and Q. Zhang. 2012. The probiotic *Bacillus licheniformis* ameliorates heat stress-induced impairment of egg production, gut morphology, and intestinal mucosal immunity in laying hens. Poult. Sci. 91:575–582.
- Faseleh Jahromi, M., Y Wesam Altaher, P. Shokryazdan, R. Ebrahimi, M. Ebrahimi, Z. Idrus, V. Tufarelli, and J. B. Liang. 2016. Dietary supplementation of a mixture of *Lactobacillus* strains enhances performance of broiler chickens raised under heat stress conditions. Int. J. Biometeorol. 60:1099–1110.
- Felice, V. D., and S. M. O. Mahony. 2017. The microbiome and disorders of the central nervous system. Pharmacol. Biochem. Behav. 160:1–13.
- Henneicke, H., S. J. Gasparini, T. C. Brennan-Speranza, H. Zhou, and M. J. Seibel. 2014. Glucocorticoids and bone: local effects and systemic implications. Trends Endocrinol. Metab. 25:197–211.
- Hester, P. Y., S. A. Enneking, B. K. Haley, H. W. Cheng, M. E. Einstein, and D. A. Rubin. 2013. The effect of perch availability during pullet rearing and egg laying on musculoskeletal health of caged White Leghorn hens. Poult. Sci. 92:1972–1980.
- Hosseini-Vashan, S. J., A. Golian, and A. Yaghobfar. 2016. Growth, immune, antioxidant, and bone responses of heat stress-exposed broilers fed diets supplemented with tomato pomace. Int. J. Biometeorol. 60:1183–1192.
- Huang, C., H. Jiao, Z. Song, J. Zhao, X. Wang, and H. Lin. 2015. Heat stress impairs mitochondria functions and induces oxidative injury in broiler chickens. J. Anim. Sci. 93:2144–2153.
- Jankowski, J., D. Mikulski, M. R. Tatara, and W. Krupski. 2015. Effects of increased stocking density and heat stress on growth, performance, carcase characteristics and skeletal properties in turkeys. Vet. Rec. 176:21.

- Jia, D., C. A. O'Brien, S. A. Stewart, S. C. Manolagas, and R. S. Weinstein. 2006. Glucocorticoids act directly on osteoclasts to increase their life span and reduce bone density. Endocrinology 147:5592–5599.
- Kestin, S. C., G. Su, and P. Sorensen. 1999. Different commercial broiler crosses have different susceptibilities to leg weakness. Poult. Sci. 78:1085–1090.
- Khanna, S., K. S. Jaiswal, and B. Gupta. 2017. Managing rheumatoid arthritis with dietary interventions. Front. Nutr. 4:52.
- Kjaer, M., N. R. Jorgensen, K. Heinemeier, and S. P. Magnusson. 2015. Exercise and regulation of bone and collagen tissue biology. Prog. Mol. Biol. Transl. Sci. 135:259–291.
- Koelkebeck, K. W., P. C. Harrison, and T. Madindou. 1993. Research note: effect of carbonated drinking water on production performance and bone characteristics of laying hens exposed to high environmental temperatures. Poult. Sci. 72:1800– 1803.
- Lu, Z., X. He, B. Ma, L. Zhang, J. Li, Y. Jiang, G. Zhou, and F. Gao. 2017. Chronic heat stress impairs the quality of breast-muscle meat in broilers by affecting redox status and energy-substance metabolism. J. Agric. Food Chem. 65:11251–11258.
- Mahmoud, U. T., M. A. M. Abdel-Rahman, M. H. A. Darwish, T. J. Applegate, and H. W. Cheng. 2015. Behavioral changes and feathering score in heat stressed broiler chickens fed diets containing different levels of propolis. Appl. Anim. Behav. Sci. 166:98– 105.
- McCabe, L., R. A. Britton, and N. Parameswaran. 2015. Prebiotic and probiotic regulation of bone health: role of the intestine and its microbiome. Curr. Osteoporos. Rep. 13:363–371.
- Misra, S., and D. Mohanty. 2017. Psychobiotics: a new approach for treating mental illness? Crit. Rev. Food Sci. Nutr. 1–7. doi 10.1080/10408398.2017.1399860. [Epub ahead of print].
- Mohammed, A. A., J. Y. Hu, and H. W. Cheng. 2017. Synbiotic supplement effects on cecal microbial ecology, growth performance and leukocyte populations of broiler chickens reared under heat stress. Poult. Sci. 96(Suppl. 1):134. (Abstr.)
- Mohammed, A. A., J. A. Jacobs, G. R. Murugesan, and H. W. Cheng. 2018. Effect of dietary synbiotic supplement on behavioral patterns and growth performance of broiler chickens reared under heat stress. Poult. Sci. 97:1101–1108.
- Rath, N. C., G. R. Huff, W. E. Huff, and J. M. Balog. 2000. Factors regulating bone maturity and strength in poultry. Poult. Sci. 79:1024–1032.
- Rauch, A., S. Seitz, U. Baschant, A. F. Schilling, A. Illing, B. Stride, M. Kirilov, V. Mandic, A. Takacz, R. Schmidt-Ullrich, S. Ostermay, T. Schinke, R. Spanbroek, M. M. Zaiss, P. E. Angel, U. H. Lerner, J. P. David, H. M. Reichardt, M. Amling, G. Schutz, and J. P. Tuckermann. 2010. Glucocorticoids suppress bone formation by attenuating osteoblast differentiation via the monomeric glucocorticoid receptor. Cell Metab. 11:517–531.
- Rault, J. L., K. Clark, P. J. Groves, and G. M. Cronin. 2017. Light intensity of 5 or 20 lux on broiler behavior, welfare and productivity. Poult. Sci. 96:779–787.
- Reiter, K., and W. Bessei. 2009. Effect of locomotor activity on leg disorder in fattening chicken. Berl. Munch. Tierarztl. Wochenschr. 122:264–270.
- Sadeghi, A. A. 2014. Bone mineralization of broiler chicks challenged with Salmonella enteritidis fed diet containing probiotic (*Bacillus* subtilis). Probiotics Antimicrob. Proteins 6:136–140.
- Scholz-Ahrens, K. E., P. Ade, B. Marten, P. Weber, W. Timm, Y. Acil, C. C. Gluer, and J. Schrezenmeir. 2007. Prebiotics, probiotics, and synbiotics affect mineral absorption, bone mineral content, and bone structure. J. Nutr. 137:838S-846S.
- Scholz-Ahrens, K. E., B. Adolphi, F. Rochat, D. V. Barclay, M. de Vrese, Y. Açil, and J. Schrezenmeir. 2016. Effects of probiotics, prebiotics, and synbiotics on mineral metabolism in ovariectomized rats - impact of bacterial mass, intestinal absorptive area and reduction of bone turn-over. NFS J. 3:41–50.
- Schwean-Lardner, K., B. I. Fancher, S. Gomis, A. Van Kessel, S. Dalal, and H. L. Classen. 2013. Effect of day length on cause of mortality, leg health, and ocular health in broilers. Poult. Sci. 92:1–11.
- Shim, M. Y., A. B. Karnuah, A. D. Mitchell, N. B. Anthony, G. M. Pesti, and S. E. Aggrey. 2012. The effects of growth rate on leg

morphology and tibia breaking strength, mineral density, mineral content, and bone ash in broilers. Poult, Sci. 91:1790-1795.

- Shokryazdan, P., M. Faseleh Jahromi, J. B. Liang, K. Ramasamy, C. C. Sieo, and Y. W. Ho. 2017. Effects of a *Lactobacillus salivarius* mixture on performance, intestinal health and serum lipids of broiler chickens. PLoS ONE 12:e0175959.
- Skrypnik, K., and J. Suliburska. 2018. Association between the gut microbiota and mineral metabolism. J. Sci. Food Agric 98:2449– 2460.
- Sohail, M. U., M. E. Hume, J. A. Byrd, D. J. Nisbet, A. Ijaz, A. Sohail, M. Z. Shabbir, and H. Rehman. 2012. Effect of supplementation of prebiotic mannan-oligosaccharides and probiotic mixture on growth performance of broilers subjected to chronic heat stress. Poult. Sci. 91:2235–2240.
- Song, J., K. Xiao, Y. L. Ke, L. F. Jiao, C. H. Hu, Q. Y. Diao, B. Shi, and X. T. Zou. 2014. Effect of a probiotic mixture on intestinal microflora, morphology, and barrier integrity of broilers subjected to heat stress. Poult. Sci. 93:581–588.
- Sorensen, P., G. Su, and S. C. Kestin. 2000. Effects of age and stocking density on leg weakness in broiler chickens. Poult. Sci. 79:864– 870.
- Steel, R. G., J. H. Torrie, and D. A. Dickey. 1997. Principles and Procedures of Statistics: A Biometrical Approach. McGraw Hill Book Co., New York, NY.
- Sun, Z. W., Q. H. Fan, X. X. Wang, Y. M. Guo, H. J. Wang, and X. Dong. 2018. High stocking density alters bone-related calcium and phosphorus metabolism by changing intestinal absorption in broiler chickens. Poult. Sci. 97:219–226.
- Talaty, P. N., M. N. Katanbaf, and P. Y. Hester. 2009. Variability in bone mineralization among purebred lines of meat-type chickens. Poult. Sci. 88:1963–1974.
- Toghyani, M., M. Toghyani, H. A. Shahryar, and M. Zamanizad. 2011. Assessment of growth performance, immune responses, serum metabolites, and prevalence of leg weakness in broiler chicks submitted to early-age water restriction. Trop. Anim. Health Prod. 43:1183–1189.

- Toscano, M. J., M. A. Nasr, and B. Hothersall. 2013. Correlation between broiler lameness and anatomical measurements of bone using radiographical projections with assessments of consistency across and within radiographs. Poult. Sci. 92:2251–2258.
- Webster, A. B., B. D. Fairchild, T. S. Cummings, and P. A. Stayer. 2008. Validation of a three-point gait-scoring system for field assessment of walking ability of commercial broilers. J. Appl. Poult. Res. 17:529–539.
- Weeks, C. A., T. D. Danbury, H. C. Davies, P. Hunt, and S. C. Kestin. 2000. The behaviour of broiler chickens and its modification by lameness. Appl. Anim. Behav. Sci. 67:111–125.
- Wideman, R. F., A. Al-Rubaye, Y. M. Kwon, J. Blankenship, H. Lester, K. N. Mitchell, I. Y. Pevzner, T. Lohrmann, and J. Schleifer. 2015. Prophylactic administration of a combined prebiotic and probiotic, or therapeutic administration of enrofloxacin, to reduce the incidence of bacterial chondronecrosis with osteomyelitis in broilers. Poult. Sci. 94:25–36.
- Wideman, R. F., K. R. Hamal, J. M. Stark, J. Blankenship, H. Lester, K. N. Mitchell, G. Lorenzoni, and I. Pevzner. 2012. A wire-flooring model for inducing lameness in broilers: evaluation of probiotics as a prophylactic treatment. Poult. Sci. 91:870– 883.
- Wideman, R. F., Jr., and I. Pevzner. 2012. Dexamethasone triggers lameness associated with necrosis of the proximal tibial head and proximal femoral head in broilers. Poult. Sci. 91:2464–2474.
- Williams, B., D. Waddington, D. H. Murray, and C. Farquharson. 2004. Bone strength during growth: influence of growth rate on cortical porosity and mineralization. Calcif. Tissue Int. 74:236– 245.
- Xu, Y., X. Lai, Z. Li, X. Zhang, and Q. Luo.2018. Effect of chronic heat stress on some physiological and immunological parameters in different breed of broilers. Poult. Sci. 97:4073–4082.
- Yan, F. F., G. R. Murugesan, and H. W. Cheng. 2018. Effects of probiotic supplementation on performance traits, bone mineralization, cecal microbial composition, cytokines and corticosterone in laying hens. Animal 22:1–9.

ABBREVIATIONS

Revised March 2011

The fello	wing obbroviations may be used without definit	on in Doultr	Revised March 2011 y Science. Plural abbreviations do not require "s" tot need definition. Units of measure, except those for Chemistry and Physics (CRC Press, 2000 Cor- major histocompatibility complex messenger ribonucleic acid minute month mean square number of observations normal nicotinamide adenine dinucleotide reduced nicotinamide adenine dinucleotide National Research Council not significant polyacrylamide gel electrophoresis phosphate-buffered saline polymerase chain reaction quantitative trait loci plaque-forming units correlation coefficient coefficient of determination, simple coefficient of determination, multiple restriction fragment length polymorphism relative humidity radioimmunoassay ribonucleic acid revolutions per minute second standard deviation sodium dodecyl sulfate standard error standard error of the mean single nucleotide polymorphism sheep red blood cells thymine thiobarbituric acid true metabolizable energy nitrogen-corrected true metabolizable energy tris(hydroxymethyl)aminomethane total sulfur amino acids uridine United States Department of Agriculture ultraviolet volume to volume versus
ne tollo	wing appreviations may be used without definit	on in <i>Poultry</i>	V Science. Plural abbreviations do not require "s"
hemica	I symbols and three-letter abbreviations for amir	io acids do n	ot need definition. Units of measure, except those
hown be	elow, should be abbreviated as listed in the CRC	: Handbook f	for Chemistry and Physics (CRC Press, 2000 Cor-
orate Bl	vd., Boca Raton, FL 33431) and do not need to	be defined.	
	odonino	MUC	major historomnatikility complay
DC	auenine average daily gain	mRNA	major misiocompatibility complex
	average daily gain	min	minute
MF	apparent metabolizable energy	mo	month
MEn	nitrogen-corrected apparent metabolizable energy	MS	mean square
NOVA	analysis of variance	n	number of observations
cell	bursal-derived, bursal-equivalent derived cell	N	normal
р	base pairs	NAD	nicotinamide adenine dinucleotide
SA	bovine serum albumin	NADH	reduced nicotinamide adenine dinucleotide
W	body weight	NRC	National Research Council
	cytosine	NS	not significant
DNA	complementary DNA	PAGE	polyacrylamide gel electrophoresis
u	colony-forming units	PBS	phosphate-buffered saline
	confidence interval	PCR	polymerase chain reaction
P	crude protein	QIL	quantitative trait loci
	coufficient of variation	più	plaque-ioming units
v	day	r ²	coefficient of determination simple
f	degrees of freedom	R^2	coefficient of determination, multiple
M	dry matter	RFLP	restriction fragment length polymorphism
NA	deoxyribonucleic acid	RH	relative humidity
DTA	ethylenediaminetetraacetate	RIA	radioimmunoassay
ELISA	enzyme-linked immunosorbent antibody assay	RNA	ribonucleic acid
ST	expressed sequence tag	rpm	revolutions per minute
1	gram	S	second
1	gravity	SD	standard deviation
<u>. </u>	guanine	SDS	sodium dodecyl sulfate
SAT	glutamic acid-alanine-tyrosine	SE	standard error
j: -	gain-to-feed ratio	SEM	standard error of the mean
	general linear model	SNP	single nucleotide polymorphism
	N 2 hydroxyethyl ninerazine N' ethane sulfenie acid	SKBC T	sheep red blood cells
	high-performance (high-pressure) liquid chromatography		thiobarbituric acid
	international chick units	Tcell	thymic-derived cell
1	immunoalobulin	TME	true metabolizable energy
-	interleukin	TMEn	nitrogen-corrected true metabolizable energy
J	international units	Tris	tris(hydroxymethyl)aminomethane
b	kilobase pairs	TSAA	total sulfur amino acids
Da	kilodalton	U	uridine
_	liter*	USDA	United States Department of Agriculture
:D	hours light:hours darkness in a photoperiod	UV	ultraviolet
1	meter	vol/vol	volume to volume
	more	۷٥.	101000
1 IAS	molar marker-assisted selection	wt/vol wt/wt	weight to volume weight to weight
1A5 1E	marker-assisted selection metabolizable energy	wk	weight to weight week
1En	nitrogen-corrected metabolizable energy	yr	year
···		3.	,

THE POULTRY SCIENCE ASSOCIATION

PATRONS

Archer Daniels Midland Co. Cobb-Vantress Inc. Mosaic Feed Ingredients Novus International Inc. Tyson Foods Inc.

SUSTAINING MEMBERS

AB Vista Adisseo USA Inc. Ajinomoto Heartland Inc. Alltech Inc. Aviagen Inc. CJ CheilJedang Diamond V Huvepharma Inc. Hy-Line International Maple Leaf Farms Inc. Provimi Purina Animal Nutrition LLC Zinpro Corporation

Platinum Level

Elanco Nutritional Health Jefo Nutrition Inc. Jones-Hamilton Co.

PSA 107th Annual Meeting Sponsors

Gold Level

Alltech Inc. BioResource International Inc. Cobb-Vantress Inc. DuPont Evonik Corporation Maple Leaf Farms Inc. Novus International Inc. Trouw Nutrition USA United Soybean Board

Silver Level AB Vista Adisseo USA Inc. Archer Daniels Midland Co. Aviagen Inc. Aviagen Turkeys Inc. **BASF** Animal Nutrition Biomin America Inc. Chr. Hansen Inc. C J America Inc. Diamond V **DSM Nutritional Products** E W Nutrition USA Fieldale Farms Corporation Hendrix Genetics Huvepharma Inc. Innovative Feed and Technology Additives (IFTA USA) Kemin Kerry KTG North America Monsanto Corporation Mosaic Feed Ingredients Nutriad Inc. Phibro Animal Health Corporation PMI Nutritional Additives Provimi QualiTech Inc. Southern Poultry Science Society United Animal Health Inc. Zinpro Corporation

Bronze Level

Anpario Inc. Arm & Hammer Animal Nutrition BioMatrix International Camlin Fine Sciences Hy-Line International Lallemand Animal Nutrition NutriQuest Quality Technology International Inc. Silvateam S.p.a.